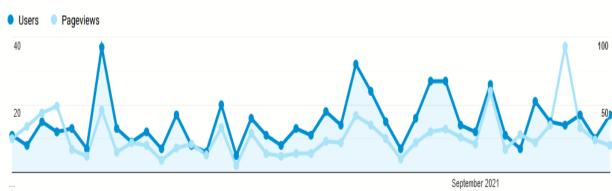


Online Presence

September 10, 2021

Website Activity

August-September 2021 – "What"



How much are they viewing?

Page ?		Pageviews	Unique Pageviews
		1,086 % of Total: 100.00% (1,086)	901 % of Total: 100.00% (901)
1. Home	j	370 (34.07%)	318 (35.29%)
About Falmouth – Colonial Origins	9	115 (10.59%)	104 (11.54%)
Falmouth Historical Maps	j	58 (5.34%)	49 (5.44%)
4. Falmouth Heritage Museum 5. Falmouth History References 6. About FHS	ij	36 (3.31%)	30 (3.33%)
	g	28 (2.58%)	4 (0.44%)
	ij	22 (2.03%)	15 (1.66%)
7. July 2021 Board Meeting	ij	20 (1.84%)	9 (1.00%)
8. About Falmouth – Town to	9	18 (1.66%)	17 (1.89%)
9. About Falmouth	9	17 (1.57%)	16 (1.78%)
	9	(, ,
10. Falmouth History References	y	17 (1.57%)	16 (1.78%)

What are they viewing?

Website Activity

August-September 2021 – "Who"





	Acquisition			
Device Category ?	Users ? ↓	New Users	Sessions ?	
	544 % of Total: 100.00% (544)	531 % of Total: 100.00% (531)	657 % of Total: 100.00% (657)	
1. desktop	337 (61.95%)	326 (61.39%)	419 (63.77%)	
2. mobile	198 (36.40%)	196 (36.91%)	226 (34.40%)	
3. tablet	9 (1.65%)	9 (1.69%)	12 (1.83%)	

Who are they?

How do they get here?

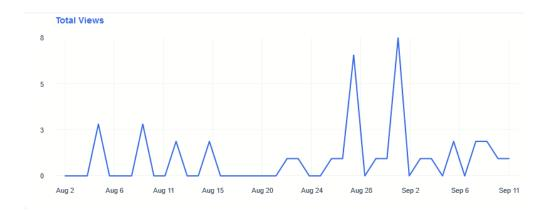
Country	Users % Users
1. United States	371 68.20%
2. China	137 25.18%
3. United Kingdom	8 1.47%
4. India	5 0.92%
5. Oanada	4 0.74%
6. Indonesia	4 0.74%
7. Germany	3 0.55%
8. France	2 0.37%
9. Netherlands	2 0.37%
10. Argentina	1 0.18%

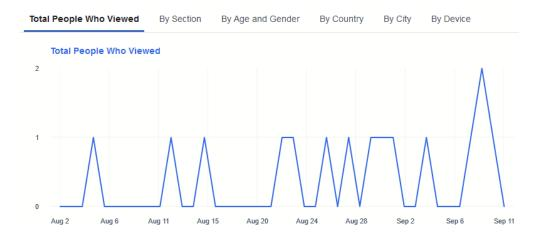
Where do they come from?

	City	Users	% Users
1.	Tianjin	61	10.99%
2.	Falmouth	51	9.19%
3.	Shanghai	48	8.65%
4.	Ashburn	31	5.59%
5.	(not set)	30	5.41%
6.	Columbus	30	5.41%
7.	Zhengzhou	24	4.32%
8.	Boston	23	4.14%
9.	Portland	19	3.42%
10	. New York	14	2.52%

Facebook Activity

August-September 2021 2021



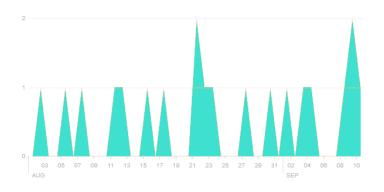


No posts in August

Last 28 days : Aug 15 - Sep 11 ▼

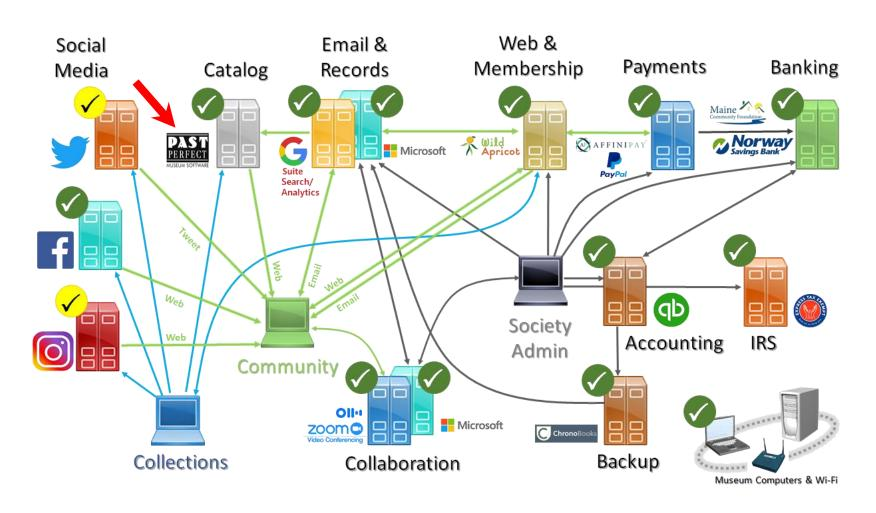
Activity	People Reached	24 ▼20%
	Post Engagements	0 ▼100%
	Page Likes	2 ▼50%

Reach



System Status

September 2021



Activity

- Digital catalog development underway (PP)
- Website expansion underway